




How to use HealtheKnowledge

- 1. Visit the <u>HealtheKnowledge home page</u>.
- 2. Go to the New User section of the homepage, and click the "More" button.



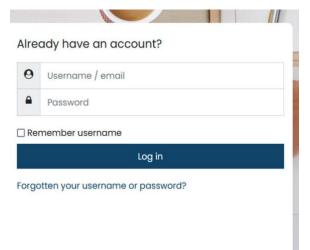
3. Fill in your information to create an account and create a password.

Instructions continued on the following page.

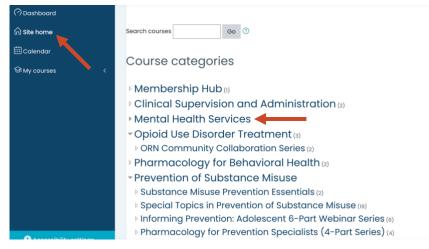
4. Click the link on the <u>HealtheKnowledge login page</u> to sign into your new account.



5. Log in to your account.

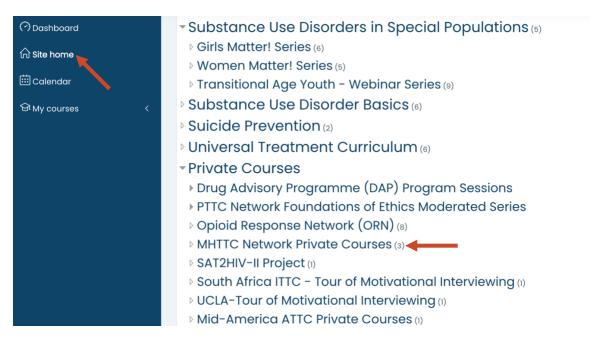


6. HealtheKnowledge includes many courses across behavioral health and other topics. To find MHTTC courses, go to site home, click "**Mental Health Services**," and browse the list.



Instructions continued on the following page.

7. **Note:** Some of our courses are private for specific audiences. Maryland and Oregon school personnel: to access the state-specific versions of Classroom WISE, go to site home, and then click "**MHTTC Network Private Courses.**"



Note: For any technical issues you experience with the course (e.g., registration, accessing certificate of completion, etc.), please contact the HealtheKnowledge Help Desk. The Help Desk number is 1-844-284-9616, and they are available 9:00 AM to 9:00 PM Central Time, Monday-Friday. You can also contact them via <u>https://hek.zendesk.com</u> for 24/7 support.

