How Do We Continue? Organization and Sustainability for School Mental Health Screening

Miranda Zahn, PhD

June 21, 2023



Presenter: Dr. Miranda Zahn



- Assistant Professor of School Psychology, University of South Dakota
- Consultant, The National Center for School Mental Health
- Background in school psychology
- My lens: white / caucasian, she / her / hers, cisgender, heterosexual, non-religious, middle class, non-disabled

Learning Objectives

- Identify progress monitoring systems for mental health screening
- Understand recommended timelines for ongoing mental health screening
- Recognize the need for sustainable data organization for long-term screening implementation

Universal Mental Health Screening

A population-based, preventative procedure to assess an individual's likelihood of developing a mental health condition

- Using the approach, all students are screened and provided the same opportunity for potential early identification and service provision
- Benefits:
 - Reduce risk or impact of mental health conditions
 - Obtain a baseline for future monitoring and assessment
 - Cost efficient approach

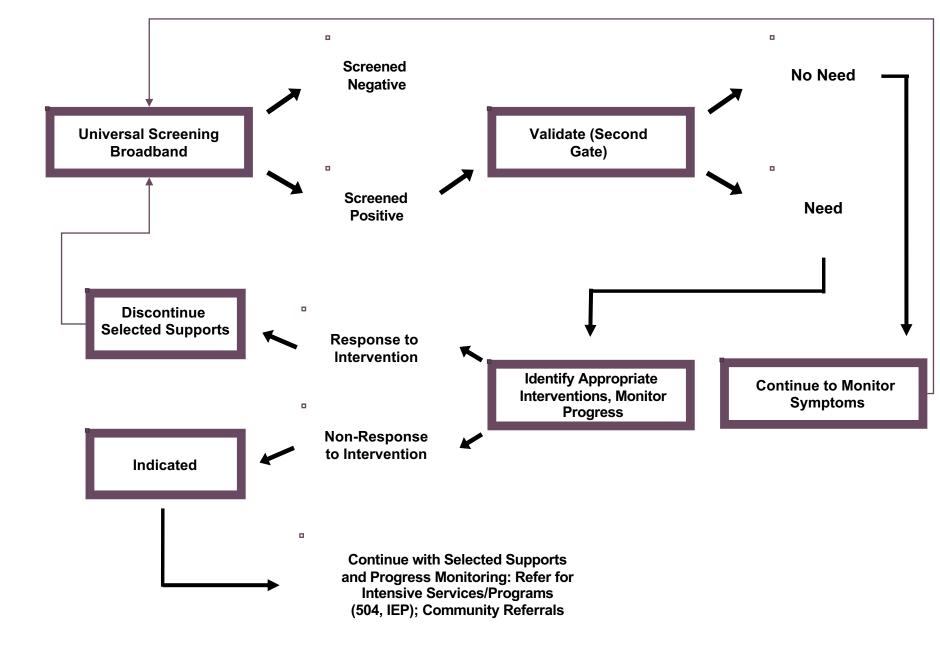
Humphrey & Wigelsworth, 2016; O'Connell, 2009

Mental Health Screening within MTSS

Tier 3 – Intensive school or community intervention

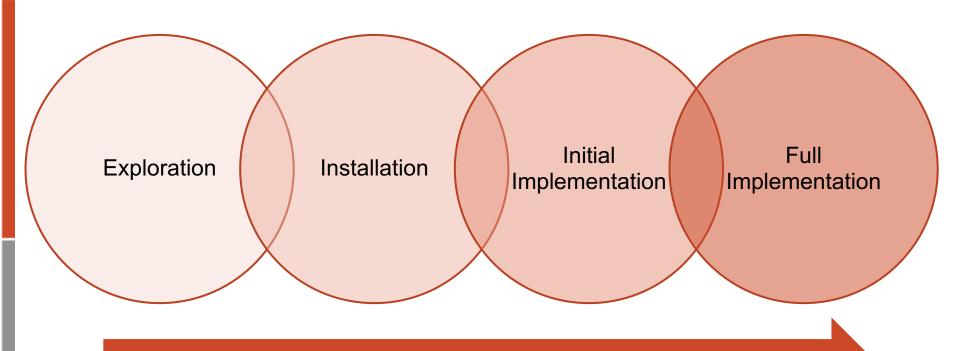
Tier 2 – Targeted mental health intervention, small group intervention, progress monitoring

Tier 1 – Universal mental health screening, climate screening, school-wide or class-wide behavior interventions, social emotional learning



Organization and Sustainability

Introduction to Implementation Science



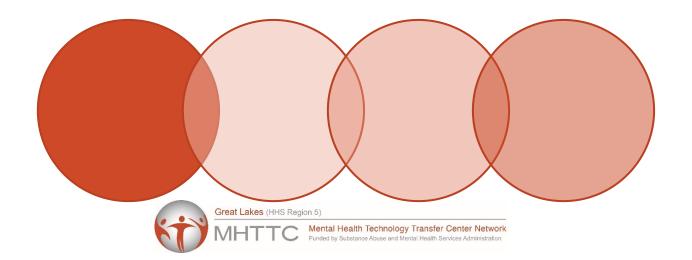
2-5 years

Adapted from Fixen & Blase (2012) and National Implementation Research Network (NIRN)



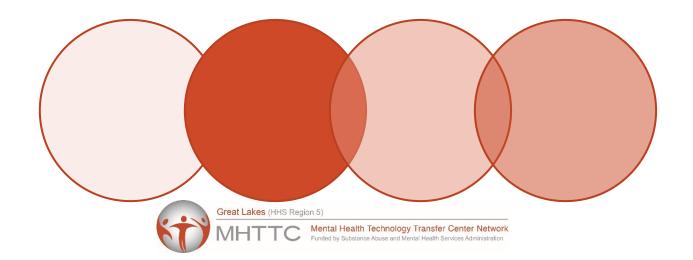
Exploration

- Identify need for change
- Learn about potential innovations
- Learn about necessary resources
- Develop a team
- Assess and create readiness for change

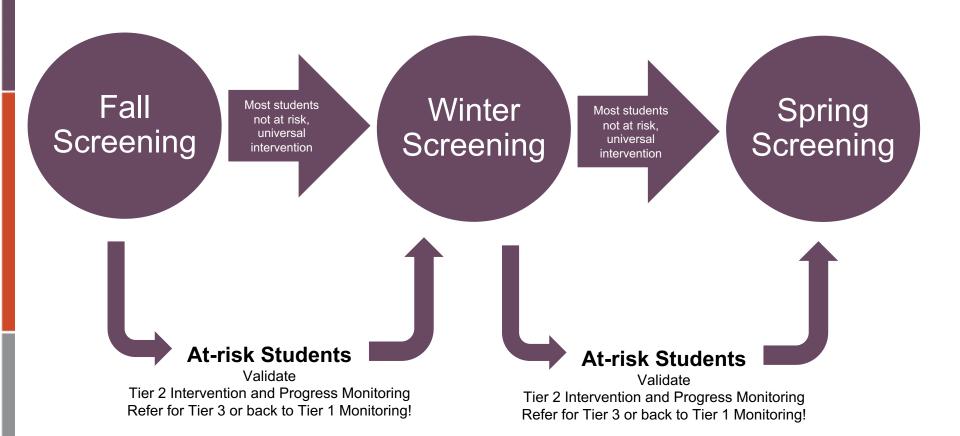


Installation

- Secure and develop support for new approach
- Secure resources for adoption
- Develop feedback loops
- Gather feedback about new practices

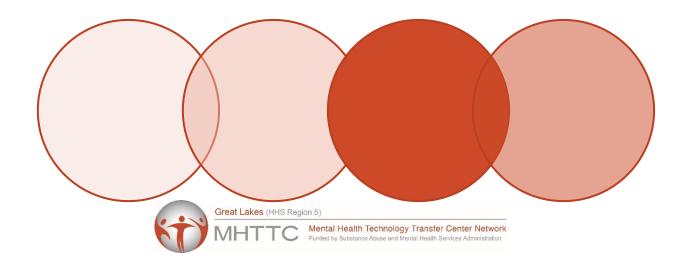


Screening Timeline

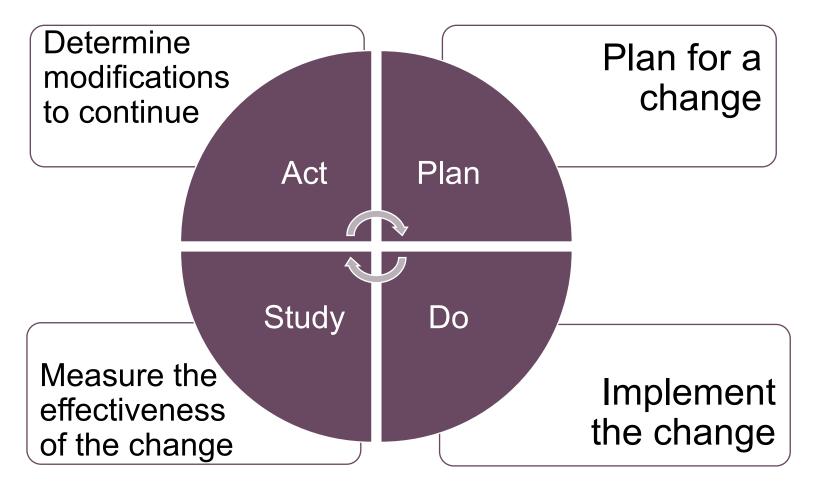


Initial Implementation

- Final training and rollout
- First use of innovation
- Gather data about implementation
- Refine approach

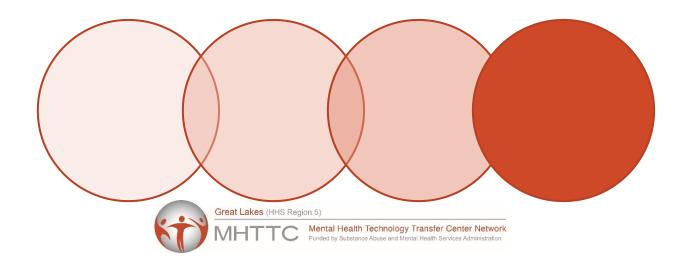


PDSA Cycles for Continuous Improvement



Full Implementation

- Expansion of use
- Innovation is well-integrated
- Routine and effective support for practice
- Practice persists even with leadership or funding changes



Data Management

"What gets measured gets done"



You might currently have...

	Α		В		С	D		E	F		G	'	1				- "					
	First Name	Last	Name G	rade		Q1 Abser	nces	Q1 Tardies	Q2 Absence	s (Q2 Tardies	Q3 Abs	ences	Q3 Tardie	s Q4	Absences	Q4 Tardies					
- 1	George		tlemoor			9	0		4	3	0		3		2		0	4				
_	Sally	Boyl				10	2		0	3	2		1		0		1	0				
_	Jack	Mas				1	8		6	12	9		4		4		5	3				
_	Denise	Wra				7	3		0	4	1		2		0		4	1				
_	Roland Melissa	Gatle				5	1 0		2	0	3		3		3		2	3				
_	Robert	Walk				10	3		2	0					1 -		- 1		1			ı
_	Elizabeth	Hagi				4	1		3	4	A			В ▼		С	D		E		F	G
_	Frank	Knov				8	1		4	4	First Name	L	ast Na	ame	Grade	e	Q1 Fs		Q2 Fs	Q3	Fs	Q4 Fs
	Jodi	Sand				7	7		5	7	George	Т	histlen	noor			9		0	4	3	
	Hugh	O'Co	onnor			6	1		3	1	Sally		Boyle	11001		1			2	0	3	
4	Megan	Brigg	gs			4	3		3	0			•									
_	John	Qua				1	3		3		Jack		/lason				1		8	6	12	
_	Janice	New				3	2	•	3	4	Denise	V	Vrapso				7		3	0	4	
_	Benjamin		Α			В		С	D		E		ı				2		1	1	1	
_	Ursula Geoffrey	1	First Name	е =	Las	t Name	Gra	ide -	₹ Q1 OSSs	7	Q2 OSSs	= (23 OSS	is =	Q4 OS		5		0	2	0	
_	Angela	2	Adam		Add	lison			6		2	4		4		4	1		3	2	0	
_	Brian	3	Angela		Bail	еу			3		3	1		4		3			4			
_	Becky	4	John		Bell				11		0	2		1		4-	4		1	3	4	
	John	5	Sally		Boy	'le			10		2	0		3		2	3		1	4	4	
,	Violet	6	Megan		Brig				4		3	3		0		3_	7		7	5	7	
_	Marcus	7	Bethany		Coc			,	10		3	0		0		2	3		1	3	1	
II	Katie	8			Dec						4	0		1		1			3	3	0	
		0	Emilia						11			-										
		9	Brian		Der				8		0	4		2		4			3	3	3	
		10	Tiffany		Dob				4		0	2		1		1_			2	3	4	
		11	Lucy		Dob	oson			6		3	3		4		21	1		2	0	3	
		12	Lloyd		Enr	nis			2		3	4		3		4	7		7	8	6	
		13	Barbara		Fan	ining			4		1	4		4		4	1		3	0	3	
		14	Lucy		Far	row			3		1	2		0		2			3	4		
		15	Roland		Gat	lev			2		1	1		1		1-			•	1	4	
		16	Elizabeth			ıman			4		1	3		4		3	3		0	4	2	
		17	Arnold			nmerton			10		4	0		4		1_1	4		3	0	4	
		18									0	4		0		1	1		0	2	1	
			Janet			nmerton			1										2	2	2	
		19	Violet		Jac				5		2	2		2					1	3	3	
		20	Benjamin		Jes				11		2	0		3		01	J		11	3	3	
		21	Jerry		Joh	ns			7		4	0		0		2						



3

2

Johnson

Kingfisher

12

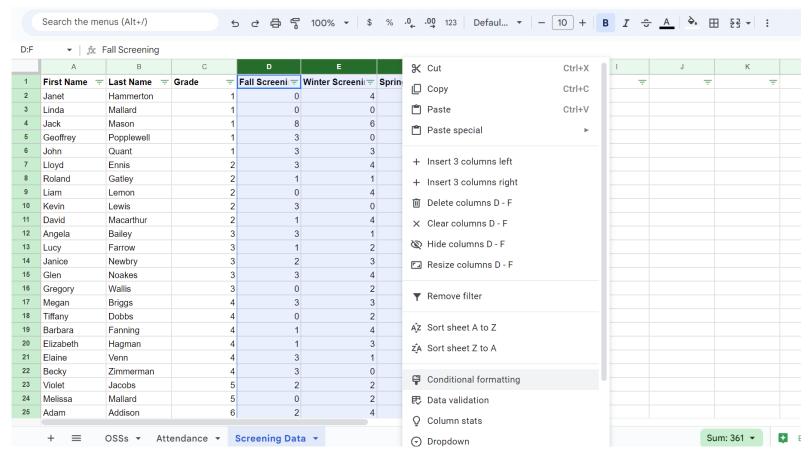
Elaine

Carla

Tips and Tricks: Conditional Formatting

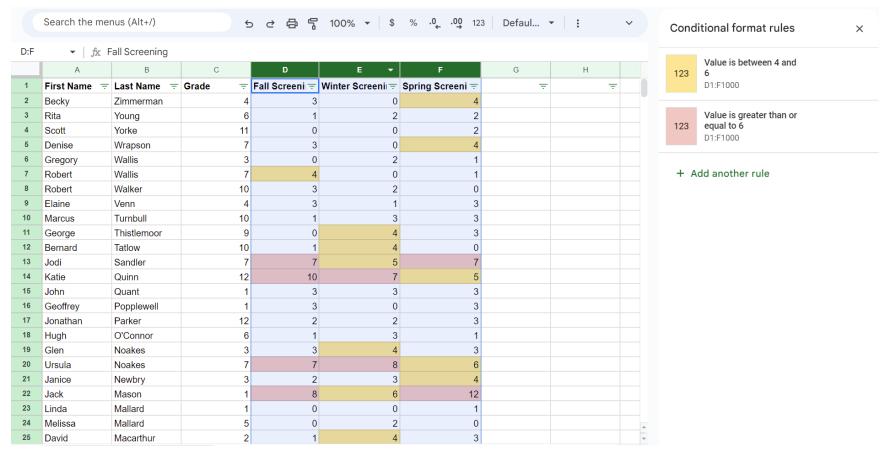
	А	В	С	D	E	F
1	First Name	Last Name =	Grade =	Fall Screeni =	Winter Screeni =	Spring Screeni =
2	Janet	Hammerton	1	0	4	0
3	Linda	Mallard	1	0	0	1
4	Jack	Mason	1	8	6	12
5	Geoffrey	Popplewell	1	3	0	3
6	John	Quant	1	3	3	3
7	Lloyd	Ennis	2	3	4	3
8	Roland	Gatley	2	1	1	1
9	Liam	Lemon	2	0	4	1
10	Kevin	Lewis	2	3	0	4
11	David	Macarthur	2	1	4	3
12	Angela	Bailey	3	3	1	4
13	Lucy	Farrow	3	1	2	0
14	Janice	Newbry	3	2	3	4
15	Glen	Noakes	3	3	4	3
16	Gregory	Wallis	3	0	2	1
17	Megan	Briggs	4	3	3	0
18	Tiffany	Dobbs	4	0	2	1
19	Barbara	Fanning	4	1	4	4
20	Elizabeth	Hagman	4	1	3	4
21	Elaine	Venn	4	3	1	3
22	Becky	Zimmerman	4	3	0	4
23	Violet	Jacobs	5	2	2	2
24	Melissa	Mallard	5	0	2	0
25	Adam	Addison	6	2	4	4

Tips and Tricks: Conditional Formatting

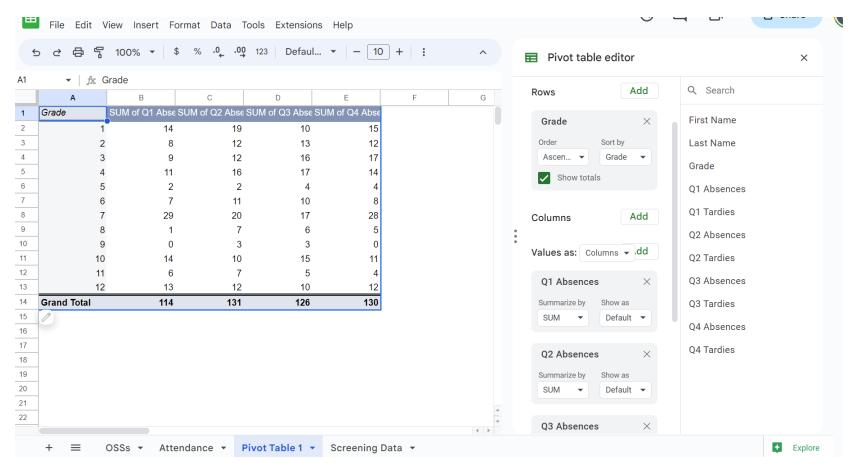




Tips and Tricks: Conditional Formatting



Tips and Tricks: Pivot Tables



Tips and Tricks: Pivot Tables

F2	▼ fx =	▼ fx =sum(B2:E2)										
	А	В	С	D	Е	F						
1	Grade	SUM of Q1 Abse	SUM of Q2 Abse	SUM of Q3 Abse	SUM of Q4 Abse							
2	1	14	19	10	15	58						
3	2	8	12	13	12	45						
4	3	9	12	16	17	54						
5	4	11	16	17	14	58						
6	5	2	2	4	4	12						
7	6	7	11	10	8	36						
8	7	29	20	17	28	94						
9	8	1	7	6	5	19						
10	9	0	3	3	0	6						
11	10	14	10	15	11	50						
12	11	6	7	5	4	22						
13	12	13	12	10	12	47						
14	Grand Total	114	131	126	130							
15												

Other Tips and Tricks

	4L	.:_ £	4:	0.10
Consid		пвт		on
<u> </u>			alloti	<u> </u>

If...

=countif

=sum

=vlookup

=if

=concatenate

You want to identify cases that meet multiple conditions (such as have atrisk scores at multiple time points)

You want to aggregate data from multiple quarters

You want to combine data form multiple spreadsheets

You want to identify some condition (such as if a student's risk score increased from fall to winter)

You need to combine data from multiple cells (e.g., first name, last name into one cell with full name)



Continuous improvement is better than delayed perfection.

Mark Twain

Resources

- SHAPE Assessment Library https://www.theshapesystem.com/assessmentlibrary/
- Ready, Set, Go, Review: Screening for Behavioral Health Risk in Schools -https://www.samhsa.gov/sites/default/files/ready-set-go-review-mh-screening-in-schools-508.pdf
- School Mental Health Quality Guide: Screening -<u>https://www.schoolmentalhealth.org/media/SOM/Microsites/NCSMH/Documents/Quality-Guides/Screening-1.27.20.pdf</u>
- US DOE Mental Health Screening Tools for K-12 -https://safesupportivelearning.ed.gov/sites/default/files/10-MntlHlthScrnTlsGrK-12-508.pdf
- School Mental Health Screening Playbook https://traumasupportforschools.org/school-mental-health-screening-handbook/
- Module 4 of the National School Mental Health Curriculum: Screening https://mhttcnetwork.org/media/1932
- My favorite way to learn spreadsheet tricks: <u>Leila Gharani on Youtube</u>

Thank you!

Q&A

Dr. Miranda Zahn miranda.r.zahn@usd.edu

